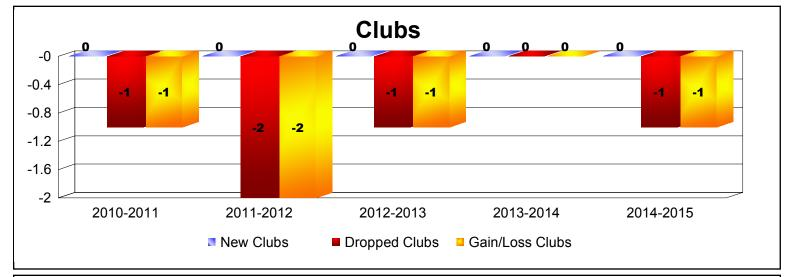
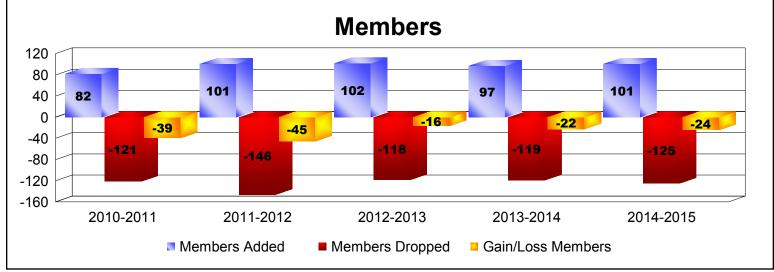
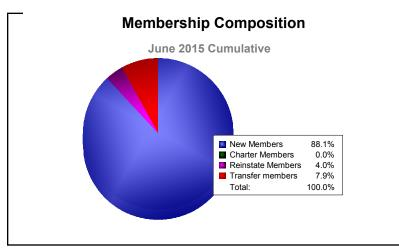
District 32 B

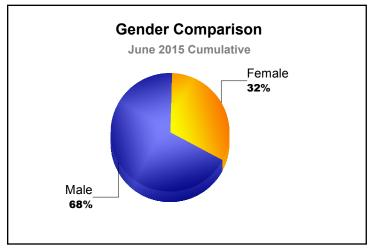
As of June 2015 Cumulative

Year	New Clubs	Dropped Clubs	Gain/ Loss Clubs	New Members	Charter Members	Reinstate Members	Transfer Members	Total Member Added	Total Members Dropped	Gain/ Loss Members
2010-2011	0	-1	-1	78	0	2	2	82	-121	-39
2011-2012	0	-2	-2	93	0	1	7	101	-146	-45
2012-2013	0	-1	-1	85	0	2	15	102	-118	-16
2013-2014	0	0	0	84	0	7	6	97	-119	-22
2014-2015	0	-1	-1	89	0	4	8	101	-125	-24
Average	0	-1	-1	86	0	3	8	97	-126	-29









MBR0065 Page 1 of 1 7/23/2015 9:12:15AM